EXCLUSIVE HANDLES COLLECTION

シリ類沙



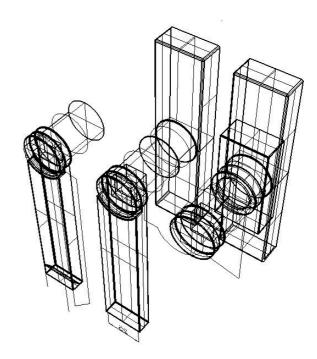




THE DISCREET BUT EFFECTIVE DESIGN APPROACH FOR OUR NEW EXCLUSIVE RANGE - SELECTION, TEMPTATION & PASSION -AIMS TO ALLOW USERS TO CUSTOMIZE THEIR HANDLES. CREATING A SOPHISTICATED BUT TIMELESS AND FUNCTIONAL VISUAL SIGNATURE ON DOORS AND WINDOWS.

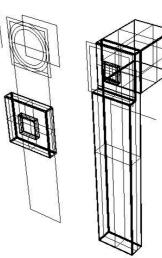
ALL THE VERSIONS HAVE BEEN PARED DOWN TO THEIR ESSENCE BUT ALWAYS STAYING FAITHFUL TO A FIRM COMMITMENT TO NOBLE MATERIALS AND CLEAN LINES.

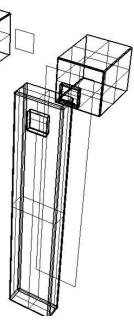
UNIQUENESS IN EVERY TOUCH



/ THESE HANDLES, WITH THEIR EVIDENT SIMPLICITY AND LACK OF GRATUITOUS FRILLS OR EMBELLISHMENTS. CLEARLY SHOW THEIR EFFICIENCY FOR LONG-TERM USE

- BERNARD MONFORT, DESIGNER OF EXCLUSIVE HANDLES COLLECTION -





/ TRUE TO SAPA'S PRACTICAL APPROACH TO DESIGN. THIS RANGE OF HANDLES DRAWS ATTENTION WITH ITS UNDERSTATED AND ELEGANT LINES. A STRONG VISUAL **IDENTITY WITH SIMPLE AND** GRAPHIC GEOMETRIC SHAPES. ROUND OR SQUARE, WITH AN ERGONOMIC DESIGN TO THE TOUCH THAT MODERNISES THE CURRENT OFFER. PROVEN QUALITY. WITH ANODISED OR COATED FINISHES FOR EACH HANDLE, NOT TO MENTION THE NEW BLACK ANODIZED FINISH THAT ADDS AN EXTRA LEVEL OF SOPHISTICATION.



TEMPTATION

/ THIS RANGE BUILDS ON SAPA'S EXPERTISE, TAKING ITS EXTRUDED ALUMINIUM DESIGN TO NEW LEVELS OF HIGH QUALITY AND CLEAN LINES. ALL THE ELEMENTS COME IN A MIX OF FINISHES, TEXTURES AND COLOURS AND CAN BE COMBINED TO GET UNIQUE AND PERSONALISED COLOUR OPTIONS. ALL THIS DESIGNED TO ACHIEVE A UNIQUE VISUAL SENSATION AND A MAGNIFICENT EXPERIENCE TO THE TOUCH.



PASSION

/ TAKING DESIGN TO NEW HEIGHTS, THE PASSION RANGE IS A NEW EXPRESSION IN LUXURY FITTINGS, WITH EXCLUSIVE MIXES OF FINISHES AND MATERIALS AIMED AT PLEASING EVEN THE MOST DEMANDING USERS. MAKING USE OF SIMPLE GEOMETRIC SHAPES, THIS COLLECTION WORKS AS THE PERFECT COMPLEMENT TO A WIDE RANGE OF ARCHITECTURAL AESTHETICS.

















SELECTION extols minimalism and functionality while offering a unique visual experience and a pleasant touch. Its uniform visual identity, in accordance with the highest design standards, comes together in the ROUND version, with a more classic, yet extremely elegant aesthetic trend.



The SQUARE version of SELECTION opts for more restrained lines, with right angles, combining perfectly with the essence of the design of SAPA's aluminium work. A modern style, in line with a bold aesthetic, which also offers excellent manoeuvrability, adding a unique touch to any space.









S

/ A ROSETTE FOR EVERY NEED

SELECTION handles are available with standard rosettes for windows 27 x 10 mm and for doors 32 x 14 mm. Option of lockable rosette and lockable rosette for tilt first is provided for windows. Long shield handle available for doors and windows with door locks. All handles are secured on the rosette by the same fastening screw system.

HANDLE WITH STANDARD ROSETTE FOR WINDOWS

HANDLE WITH LOCKABLE ROSETTE FOR WINDOWS



/ TEXTURE AND COLOUR

The handles in this collection are made of cast aluminium, with a lacquered or anodised surface finish, and come in any of the SAPA range of colours.



HANDLE WITH STANDARD ROSETTE FOR DOORS





SELECTION has been designed to be extremely ergonomic and adaptable, as well as having elegant aesthetics. As a result, the back of the handles is rounded, which provides an excellent grip and has a pleasant feel. This rounded design, along with the straight-line aesthetics at the front, create a uniform model that offers the perfect balance between functionality and maximum slenderness.

/ MINIMALISM AND

MAXIMUM ERGONOMICS











/ A ROSETTE FOR EVERY NEED

SELECTION handles are available with standard rosettes for windows 27 x 10 mm and for doors 32 x 14 mm.
Option of lockable rosette and lockable rosette for tilt first is provided for windows.
160 mm handle available with rose 32 x 14 mm for TIGAL and high dimension windows to improved comfort of use.
All handles are secured on the rosette by the same fastening screw system.

HANDLE WITH STANDARD ROSETTE FOR WINDOWS



HANDLE WITH LOCKABLE ROSETTE FOR WINDOWS



/ TEXTURE AND COLOUR

The handles in this collection are made of cast aluminium, with a lacquered or anodised surface finish, and come in any of the SAPA range of colours.




HANDLE WITH STANDARD ROSETTE FOR DOORS



/ MINIMALISM AND MAXIMUM ERGONOMICS

SELECTION has been designed to be extremely ergonomic and adaptable, as well as having elegant aesthetics. As a result, the back of the handles is rounded, which provides an excellent grip and has a pleasant feel. This rounded design, along with the straight-line aesthetics at the front, create a uniform model that offers the perfect balance between functionality and maximum slenderness.






















TEMPTATION

This collection offers the possibility of combining colours from the range of exclusive SAPA finishes with the aim of maximum customisation for each project. Do you like more of a colour? Do you want to give a singular and unique design to your windows? Combine colours and stay ahead in style.











BS

/ A ROSETTE FOR EVERY NEED

TEMPTATION handles are available with standard rosettes for windows 27 x 10 mm and for doors 32 x 14 mm. Option of lockable rosette and lockable rosette for tilt first is provided for windows. All handles are secured on the rosette by the same fastening screw system.

HANDLE WITH STANDARD ROSETTE FOR WINDOWS



HANDLE WITH LOCKABLE ROSETTE FOR WINDOWS



/ TEXTURE AND COLOUR

The handles in this collection are made of extruded aluminium, with a lacquered or anodised surface finish, and come in any of the SAPA range of colours.



HANDLE WITH STANDARD ROSETTE FOR DOORS



/ MINIMALISM AND MAXIMUM ERGONOMICS

TEMPTATION has been designed to be extremely ergonomic and adaptable, as well as having elegant aesthetics. As a result, the back of the handles is rounded, which provides an excellent grip and has a pleasant feel. This rounded design, along with the straight-line aesthetics at the front, create a uniform model that offers the perfect balance between functionality and maximum slenderness.





TEMPTATION handles are available with standard rosettes for windows 27 x 10 mm. Option of lockable rosette and lockable rosette for tilt first is provided for windows. All handles are secured on the rosette by the same fastening screw system.

HANDLE WITH STANDARD ROSETTE FOR WINDOWS



HANDLE WITH LOCKABLE ROSETTE WITH KEY FOR WINDOWS



/ TEXTURE AND COLOUR

The handles in this collection are made of extruded aluminium, with a lacquered or anodised surface finish, and come in any of the SAPA range of colours.



/ MINIMALISM AND MAXIMUM ERGONOMICS

TEMPTATION has been designed to be extremely ergonomic and adaptable, as well as having elegant aesthetics. As a result, the back of the handles is rounded, which provides an excellent grip and has a pleasant feel. This rounded design, along with the straight-line aesthetics at the front, create a uniform model that offers the perfect balance between functionality and maximum slenderness.











PASSION

In addition to a base with multiple colours, corresponding to the SAPA colour palette, this collection can be customised with a myriad of different materials to adapt even further to each project, achieving a unique and genuine finish. Among the materials available are stone, brass, bronze, stainless steel and also unique aesthetics such as milled grooves.









/ 42

PASSION





/ MINIMALISM AND

MAXIMUM ERGONOMICS

PASSION has been designed to be extremely ergonomic and adaptable, as well as having elegant aesthetics. As a result, the back of the handles is rounded, which provides an excellent grip and has a pleasant feel. This rounded design, along with the straight-line aesthetics at the front, create a uniform model that offers the perfect balance between functionality and maximum slenderness.

/ A CUSTOMISABLE AND GENUINE AESTHETIC

Thanks to the customisation of the handles in this collection, projects reach the maximum level of exclusivity, allowing reinforcement of the brand image in any project, the uniqueness of homes or simply adding extra value to the design of a space.









The handles in this collection are made of extruded aluminium, with a lacquered or anodised surface finish, and come in any of the SAPA range of colours.







EXCLUSIVE HANDLES COLLECTION

WINDOWS								
Ranges	Applications	Design	Exclusive handles references Round	Exclusive handles references Square	Spindles references	Specific rose for SELECTION handles	Roses for TEMPTATION handles	Option
SOLEAL FY								
FY55 & FY65 FY55 & FY65 Evolution FY55 & 65 Concealed Hardware FYn55 FY75	Turn Turn & Tilt Tilt before Turn Tilt	Visible	Selection: TCZ61001	Selection: TCZ61000 TCZ61005	TCZ61021		Square: TCZ61013	
FY55 & FY65 FY55 & FY65 Evolution FY55 & 65 Concealed Hardware FY75	Turn Turn & Tilt Tilt before Turn Tilt	Minimal	Temptation: TCZ61011 TCZ61012	Temptation: TCZ61008 TCZ61009	TCZ61022		Round: TCZ61014	
FY55 & FY65 FY55 & FY65 Evolution	Centered handle				TCZ61020			
FY55 & FY65 FY55 & FY65 Evolution FY55 & 65 Concealed Hardware FY75	Key version for Turn Turn & tilt Tilt	-	Selection: TCZ61003 Temptation: TCZ61011 / TCZ61012	Selection: TCZ61002 Temptation: TCZ61008 / TCZ61009			TCZ60004	
FY55 & FY65 FY55 & FY65 Evolution FY55 & 65 Concealed Hardware FY75	Key version for Tilt before turn		Selection: TCZ61055 Temptation: TCZ61011 TCZ61012	Selection: TCZ61054 Temptation: TCZ61008 TCZ61009			TCZ60056	
FY55	Top hung on butt hinge Top hung on friction hinge	-	Selection: TCZ61001		TCZ61023	TCZ61036		
FY65 FY65 Evolution	Horizontal & vertical pi vot with concealed pivot hinge		Temptation: TCZ61011 TCZ61012	N/A	TCZ61023	TCZ61036	Square: TCZ61015	
FY65 FY65 Evolution	Horizontal & vertical pivot with visible pivot hinge		Selection: TCZ61001 Temptation: TCZ61011 TCZ61012	Selection: TCZ61000 Temptation: TCZ61008 TCZ61009	TCZ61023	TCZ61036	Round: TCZ61016	
FY55 FY55 Evolution FYn55	Balcony door with door lock	Visible	Selection: TCZ61027	Selection:	TCZ61034		Square: TCZ61030 x2	Rose for door cylinder Square: TCZ61028
FY55 & FY65 FY55 & FY65 Evolution	Balcony door with door lock	Minimal	Temptation: TCZ61011 x2	TCZ61026	TCZ61035		Round:	Rose for door cylinder
FY65 FY65 Evolution	Balcony door with door lock	Visible	TCZ61012 x2		TCZ61035		TCZ61031 x2	Round: TCZ61029

SLIDERS									
Ranges	Applications	Exclusive handles references Round	Exclusive handles references Square		Spindles references	Specific rose for SELECTION handles	Roses for TEMPTATION handles	Option	
SOLEAL GY									
GY55 GY65 Gyn		Selection: TCZ61001 Temptation: TCZ61011 / TCZ61012	Selection: TCZ61000 Temptation: TCZ61008 / TCZ61009		TGY3721		Square: TCZ61013 Round: TCZ61014		
TIGAL GP									
GP	160 mm handle	N/A	TCZ61005		TCZ61021				

EXCLUSIVE HANDLES COLLECTION

DOORS								
Ranges	Applications	Exclusive handles references Round	Exclusive handles references Square		Spindles references	Specific rose for SELECTION handles	Roses for TEMPTATION handles	Option
AMBIAL PW								<u>I</u>
PW	Single handle	Selection: TCZ61025 Temptation: TCZ61011 / TCZ61012	Selection: TCZ61024		TCZ61033		Square: TCZ61030 Round: TCZ61031	Rose for door cylinder Square: TCZ61028
	Double handle	Selection: TCZ61027 Temptation: TCZ61011 x2 / TCZ61012 x2	Selection: TCZ61026		TCZ61035		Square: TCZ61030 x2 Round: TCZ61031 x2	Round: TCZ61029
SOLEAL PY								
PY55 PY55n	Single handle	Selection: TCZ61025 Temptation: TCZ61011 / TCZ61012	Selection: TCZ61024		TCZ61032		Square: TCZ61030	Dess for deep outinder
PY65	Single handle	Selection: TCZ61025 Temptation: TCZ61011 / TCZ61012	Selection: TCZ61024		TCZ61033		Round: TCZ61031	Rose for door cylinder Square: TCZ61028 Round: TCZ61029
PY55 PY55n PY65	Double handle	Selection: TCZ61027 Temptation: TCZ61011 x2 / TCZ61012 x2	Selection: TCZ61026		TCZ61034		Square: TCZ61030 x2 Round: TCZ61031 x2	
PY55 PY55n PY65	Double long shield handle	Selection: TCZ61090 x2			TCZ61034			Fixation screws:
PY55 PY55n	Double long shield	Selection:	-		TCZ61095	-		TCZ61093
PY65	handle+ knob	TCZ61090 + TCZ61091			TCZ61096			
TITANE PH65				1	I		1	1
РН65	Single handle	Selection: TCZ61025 Temptation: TCZ61011 / TCZ61012	Selection: TCZ61024		TCZ61033		Square: TCZ61030 Round: TCZ61031	Rose for door cylinder Square: TCZ61028
	Double handle	Selection: TCZ61027 Temptation: TCZ61011 x2 / TCZ61012 x2	Selection: TCZ61026		TCZ61034		Square: TCZ61030 x2 Round: TCZ61031 x2	Round: TCZ61029
	Double long shield handles	Selection: TCZ61090 x2			TCZ61034			Fixation screws:
	Double long shield handle + knob	Selection: TCZ61090 + TCZ61091			TCZ61096			TCZ61093
VOLMA				<u>`</u>				
VOLMA	Single handle	Selection: TCZ61025 Temptation: TCZ61011 / TCZ61012	Selection: TCZ61024		TCZ61033		Square: TCZ61030 Round: TCZ61031	Rose for door cylinder Square: TCZ61028
	Double handle	Selection: TCZ61027 Temptation: TCZ61011 x2 / TCZ61012 x2	Selection: TCZ61026		TCZ61035		Square: TCZ61030 x2 Round: TCZ61031 x2	Round: TCZ61029
GRAPHITE LY				·				
LY	Double handle	Selection: TCZ61027 Temptation: TCZ61011 x2 / TCZ61012 x2	Selection: TCZ61026		TCZ61034		Square: TCZ61030 x2 Round: TCZ61031 x2	Rose for door cylinder Square: TCZ61028 Round: TCZ61029





www.sapabuildingsystem.com

